

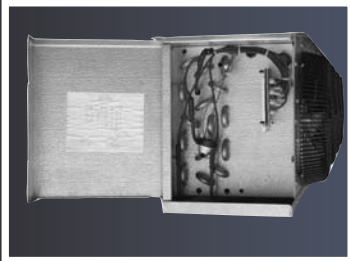


Now available with optional
EC Motors
High Efficiency / High Reliability

Low Profile Unit Cooler

Publication No. 100.14
January, 2008



MEA

Air Defrost - 3,900 to 39,000 BTUH
Electric Defrost - 3,600 to 28,000 BTUH
Hot Gas Defrost - 3,600 to 28,000 BTUH

Small to Medium
Walk - Ins

Coolers & Freezer
Applications

Features

The Russell All-Temp²B is the original low profile unit cooler that has established an industry standard as being the all purpose design for walk-in coolers, freezers and other applications. They feature an air draw-through design offering air, electric and hot gas defrost models.

Sizes

There are 35 sizes available with 3,700 to 39,000 BTUH at a 10° TD ranging from 740 to 4,980 cfm. One through six fan models are available.

Housing

Rust-free, heavy gauge, textured Aluminum casing is light weight yet durable. Each fan section is baffled to prevent short cycling of the air. The unit is designed to mount flush to the ceiling and meets all NSF requirements. Slotted hangers are provided for easy installation. Drain fittings are installed in the horizontal position to gain more usable head-room in low ceiling applications. The end panels now are hinged to open up out for easy access to both the piping and electrical ends. Optional expansion valves can be conveniently installed inside the cabinet.

Coil

Seamless Copper tubes are staggered and mechanically expanded into corrugated Aluminum fins and heavy gauge tube sheets to achieve maximum heat transfer and strength. Die formed fin collars provide even fin spacing. Fin spacings available are 4, 6, and 8 fins per inch. Sweat connections are standard on all models and optional field installed flare connection kits are available at no extra charge.

Motors

Standard motors are 1/20 HP, permanently lubricated, ball bearing, with thermal overload protection. Available in 115V, 208/230V and 460V, single phase. Optional high efficiency PSC and EC motors are available in 115V and 230V.

Fans

Heavy duty 12" Aluminum fans are balanced to provide vibration-free operation. Our new low throw black plastic fan guards have an improved air pattern. The optional epoxy resin high throw fan guard moves air up to 50 feet.

Air Defrost

All models with the prefix "AA" are designed for use in coolers of 35°F and warmer. Complete air defrost systems for off-cycle or timed air defrost are available from Russell.

Electrical

Available in 115V, 208/230V, and 460V (see pages 4 & 5). All components are factory wired to convenient screw-type terminal strips. A large compartment is supplied internal to the unit for all electrical components and is easily accessible by removing the end panel. All models are UL & cUL listed.

Electric Defrost

Available on all models with the prefix "AE". Designed for use where electric heat is used to defrost. Placement of the heaters internal to the coil allows for an extremely rapid and efficient defrost. This arrangement enables the heat to be conducted through the fins from the center out for an even defrost pattern. All heaters are wired to a terminal strip to allow a quick field change-over from single phase to three phase, 230V to 460V and vice versa. A lower heater is installed close to the drain pan for fast, reliable drainage. A defrost termination thermostat (DT) terminates the defrost cycle when the temperature is satisfied. A heater safety thermostat is installed to prevent heaters from overheating above 75° in case of DT failure. All heaters are flexible and can be easily replaced within 12 inches of the end of the units. A fan delay thermostat is supplied to allow the warm coil to cool after a defrost cycle prior to the fans turning on. Complete electric defrost refrigeration systems are available from Russell.

Hot Gas Defrost

Two types available - Re-Evap models with the prefix "AH" and reverse cycle with the prefix "AG". All models include a fixed DTFD factory wired and a hot gas drain pan circuit to defrost the drain pan. On all Hot Gas models, the drain fitting is located on the left-hand rear of the unit when facing the fan guards. Re-evap models include a Heat Exchanger-Re-Evaporator shipped together with the unit for field installation. Complete Re-Evap Refrigeration Systems are available from Russell. Contact factory for piping information.

Optional Features

- High efficiency PSC or ECM fan motors
- Coated Aluminum fins or Copper Fins
- Baked white enamel housing
- Epoxy resin high throw guards for up to 50 ft.
- Reheat kits (not UL listed)
- Factory mounted expansion valves

RUSSELL's optional **EC motors** bring the benefits inherent to unit bearing motor design to the refrigeration Unit Cooler market.

- Large oil reservoir
- Totally enclosed construction
- Journal bearing machined into the cast iron endbell
- Spiral grooved shaft pump **guarantees** positive oil circulation
- Threaded shaft uses hubless fan blade.

Energy Savings per Motor

by Changing to More Efficient Unit Cooler Motors (based on Energy Cost of \$0.10 per kWh)

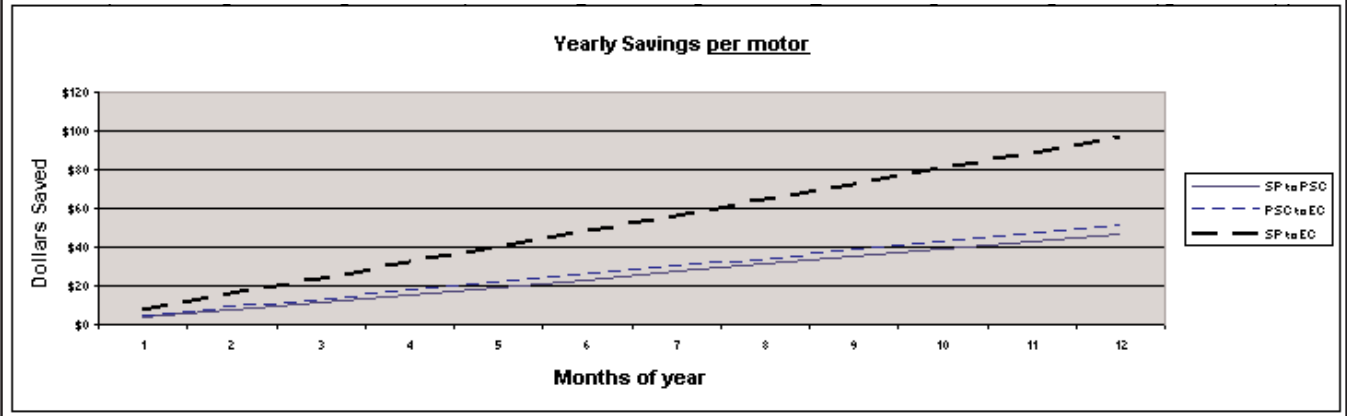
Motor Change	Std Motor Power Watts/Mtr	Change to Motor Power Watts/Mtr	Reduced Power Watts/Mtr	Run Time Hrs/Day	Motor Energy Savings kWh/Yr	Motor Energy Savings \$/Yr	Reduced Box Load MBTU/Yr	Cond. Unit Energy Savings \$/Yr	Yearly Saving \$ Per MTR	Pay back in Yrs
SP to PSC	120	85	35	22	281	28	959	18	47	0.6
PSC to EC	85	47	38	22	305	31	1041	20	51	2
SP to EC	120	47	73	22	586	59	2000	38	97	1.3

Subtract 6% from total savings for medium temperature air defrost units that run 24 hours per day.

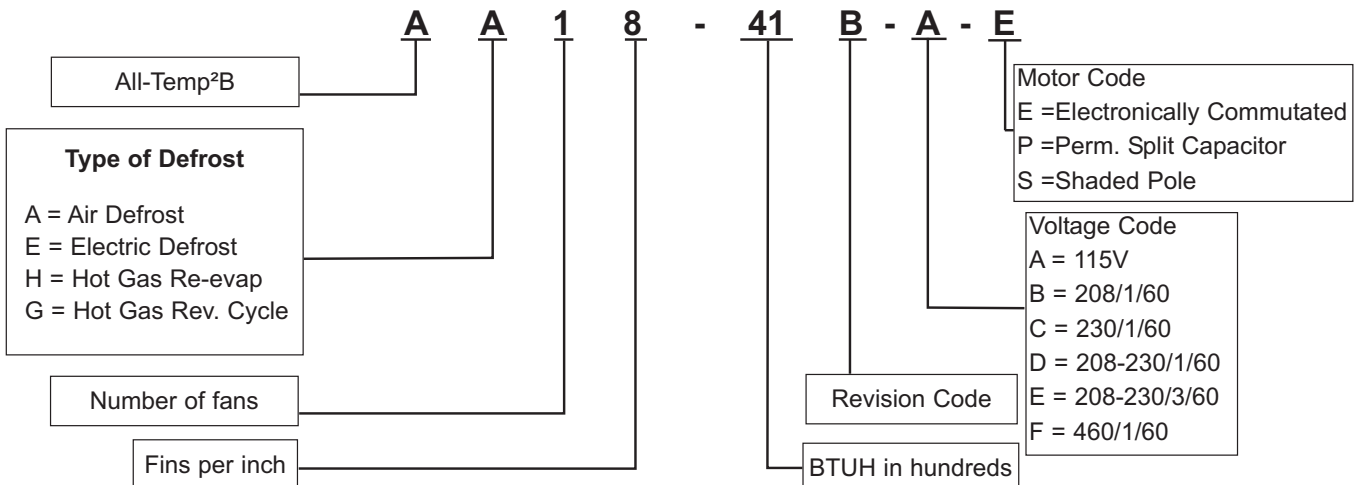
SP = 1/20 HP Shaded pole motor (Standard motors)

PSC = 1/20 HP PSC motor (Optional motors available at additional cost)

EC = 50 Watt Electronically Commutated motor (Optional motors available at additional cost)



Nomenclature



Air Defrost / Specifications

	Model Number	BTUH		CFM	Total Fan Motor AMPS - 1 Phase						
		Capacity @ 25°F S.T.			Standard Motor			Optional PSC Motor		Optional EC Motor	
		10° TD	12° TD		115V	230V	460V	115V	230V	115V	230V
8 F P I	AA18-41B	4,100	4,900	800	2.0	1.0	0.5	1.0	0.5	0.9	0.45
	AA18-53B	5,300	6,400	770	2.0	1.0	0.5	1.0	0.5	0.9	0.45
	AA18-66B	6,600	7,900	740	2.0	1.0	0.5	1.0	0.5	0.9	0.45
	AA28-76B	7,600	9,100	1,460	4.0	2.0	1.0	2.0	1.0	1.8	0.90
	AA28-97B	9,700	11,600	1,420	4.0	2.0	1.0	2.0	1.0	1.8	0.90
	AA28-106B	10,600	12,700	1,540	4.0	2.0	1.0	2.0	1.0	1.8	0.90
	AA28-122B	12,200	14,600	1,380	4.0	2.0	1.0	2.0	1.0	1.8	0.90
	AA28-134B	13,400	16,100	1,480	4.0	2.0	1.0	2.0	1.0	1.8	0.90
	AA38-160B	16,000	19,200	2,310	6.0	3.0	1.5	3.0	1.5	2.7	1.35
	AA38-195B	19,500	23,400	2,220	6.0	3.0	1.5	3.0	1.5	2.7	1.35
	AA48-212B	21,200	25,400	3,080	8.0	4.0	2.0	4.0	2.0	3.6	1.80
	AA48-264B	26,400	31,700	2,960	8.0	4.0	2.0	4.0	2.0	3.6	1.80
6 F P I	AA58-275B	27,500	33,000	3,850	10.0	5.0	2.5	5.0	2.5	4.5	2.25
	AA68-318B	31,800	38,200	4,620	12.0	6.0	3.0	6.0	3.0	5.4	2.70
	AA68-390B	39,000	46,800	4,440	12.0	6.0	3.0	6.0	3.0	5.4	2.70
	AA16-39B	3,900	4,700	830	2.0	1.0	0.5	1.0	0.5	0.9	0.45
	AA16-48B	4,800	5,800	800	2.0	1.0	0.5	1.0	0.5	0.9	0.45
	AA16-58B	5,800	7,000	780	2.0	1.0	0.5	1.0	0.5	0.9	0.45
	AA26-70B	7,000	8,400	1,540	4.0	2.0	1.0	2.0	1.0	1.8	0.90
	AA26-87B	8,700	10,400	1,500	4.0	2.0	1.0	2.0	1.0	1.8	0.90
	AA26-115B	11,500	13,800	1,560	4.0	2.0	1.0	2.0	1.0	1.8	0.90
	AA36-145B	14,500	17,400	2,400	6.0	3.0	1.5	3.0	1.5	2.7	1.35
	AA36-170B	17,000	20,400	2,340	6.0	3.0	1.5	3.0	1.5	2.7	1.35
	AA46-192B	19,200	23,000	3,200	8.0	4.0	2.0	4.0	2.0	3.6	1.80
AA46-230B	23,000	27,600	3,120	8.0	4.0	2.0	4.0	2.0	3.6	1.80	
AA56-245B	24,500	29,400	4,000	10.0	5.0	2.5	5.0	2.5	4.5	2.25	
AA66-295B	29,500	35,400	4,800	12.0	6.0	3.0	6.0	3.0	5.4	2.70	
AA66-345B	34,500	41,400	4,680	12.0	6.0	3.0	6.0	3.0	5.4	2.70	
4 F P I	AA14-42B	4,200	5,000	830	2.0	1.0	0.5	1.0	0.5	0.9	0.45
	AA24-84B	8,400	10,100	1,660	4.0	2.0	1.0	2.0	1.0	1.8	0.90
	AA24-105B	10,500	12,600	1,620	4.0	2.0	1.0	2.0	1.0	1.8	0.90
	AA34-130B	13,000	15,600	2,490	6.0	3.0	1.5	3.0	1.5	2.7	1.35
	AA44-170B	17,000	20,400	3,320	8.0	4.0	2.0	4.0	2.0	3.6	1.80
	AA54-215B	21,500	25,800	4,150	10.0	5.0	2.5	5.0	2.5	4.5	2.25
AA64-255B	25,500	30,600	4,980	12.0	6.0	3.0	6.0	3.0	5.4	2.70	

(1) All fan motors are wired for single phase. Standard motors are shaded pole. High efficiency PSC motors (Permanent Split Capacitor) and EC (Electronically Commutated) motors are optional.

Ordering Information Required

It is vital that the information listed below is given with each evaporator order. Orders without this information may be delayed. Evaporators with options such as solenoid and expansion valves will not be processed until all the required information is given.

- (1) **Model Number**
- (2) **Type of Motor**
- (3) **Voltage, frequency and phase of motors and heaters (when applicable)**
- (4) **Refrigerant type**
- (5) **Evaporator temperature**
- (6) **Evaporator T.D.**

Electric Defrost / Specifications

	Model Number	BTUH Capacity @ 10° T.D.				CFM	Motor Amps ¹				Heater Amps ²			Watts		
		Evaporator Temperature					Standard		PSC		EC		208/230V		460V	
		-30°	-20°	-10°	+20°		230V	460V	230V	230V	230V	1 PH	3 PH		1 PH	
6 F P I	AE16-36B	3,400	3,600	3,700	3,900	830	1	0.5	0.5	0.45	4.4	2.6	2.2	1,000		
	AE16-41B	3,900	4,100	4,300	4,800	800	1	0.5	0.5	0.45	4.4	2.6	2.2	1,000		
	AE16-46B	4,400	4,600	4,800	5,800	780	1	0.5	0.5	0.45	4.4	2.6	2.2	1,000		
	AE26-60B	5,700	6,000	6,200	7,000	1,540	2	1	1	0.90	7	6	3.5	1,600		
	AE26-75B	7,100	7,500	7,800	8,700	1,500	2	1	1	0.90	7	6	3.5	1,600		
	AE26-92B	8,700	9,200	9,600	11,500	1,560	2	1	1	0.90	8.7	7.5	4.4	2,000		
	AE36-120B	11,400	12,000	12,500	14,500	2,400	3	1.5	1.5	1.35	13	11.3	6.4	3,000		
	AE36-140B	13,300	14,000	14,600	17,000	2,340	3	1.5	1.5	1.35	13	11.3	6.4	3,000		
	AE46-164B	15,000	16,400	17,100	19,200	3,200	4	2	2	1.80	17.4	15.1	8.7	4,000		
AE46-185B	17,600	18,500	19,200	23,000	3,120	4	2	2	1.80	17.4	15.1	8.7	4,000			
AE56-210B	20,000	21,000	21,800	24,500	4,000	5	2.5	2.5	2.25	—	18.8	10.9	5,000			
AE66-245B	23,300	24,500	25,500	29,500	4,800	6	3	3	2.70	—	22.6	13	6,000			
AE66-280B	26,600	28,000	29,100	34,500	4,680	6	3	3	2.70	—	22.6	13	6,000			
4 F P I	AE14-37B	3,500	3,700	3,800	4,200	830	1	0.5	0.5	0.45	4.4	2.6	2.2	1,000		
	AE24-72B	6,800	7,200	7,500	8,400	1,660	2	1	1	0.90	8.7	7.5	4.4	2,000		
	AE24-85B	8,100	8,500	8,800	10,500	1,620	2	1	1	0.90	8.7	7.5	4.4	2,000		
	AE34-105B	10,000	10,500	10,900	13,000	2,490	3	1.5	1.5	1.35	13	11.3	6.4	3,000		
	AE44-140B	13,300	14,000	14,600	17,000	3,320	4	2	2	1.80	17.4	15.1	8.7	4,000		
	AE54-180B	17,100	18,000	18,700	21,500	4,150	5	2.5	2.5	2.25	—	18.8	10.9	5,000		
	AE64-215B	20,400	21,500	22,400	25,500	4,980	6	3	3	2.70	—	22.6	13	6,000		

(1) All fan motors are wired for single phase. Standard motors are shaded pole. High efficiency PSC (Permanent Split Capacitor) & EC (Electronically commutated) motors are optional.

(2) For 208/230 volt models, heaters are wired as standard for single phase on 1 through 4 fan models. 5 and 6 fan models are wired 3 phase. 460 Volt models are only available in single phase and are compatible with all 3 phase systems.

Hot Gas Defrost / Specifications

	Model		BTUH Capacity @ 10° T.D.				CFM	Fan Motor Amps ¹						Re-Evap HEA	
	Number		Evaporator Temperature					Standard		PSC		EC			
	Re-Evap	Rev. Cycle	-30°	-20°	-10°	+20°		115V	230V	460V	115V	230V	115V		230V
6 F P I	AH16-36B	AG16-36B	3,400	3,600	3,700	3,900	830	2	1	0.5	1	0.5	0.9	0.45	1A
	AH16-41B	AG16-41B	3,900	4,100	4,300	4,800	800	2	1	0.5	1	0.5	0.9	0.45	1A
	AH16-46B	AG16-46B	4,400	4,600	4,800	5,800	780	2	1	0.5	1	0.5	0.9	0.45	1A
	AH26-60B	AG26-60B	5,700	6,000	6,200	7,000	1,540	4	2	1	2	1	1.8	0.90	2A
	AH26-75B	AG26-75B	7,100	7,500	7,800	8,700	1,500	4	2	1	2	1	1.8	0.90	2A
	AH26-92B	AG26-92B	8,700	9,200	9,600	11,500	1,560	4	2	1	2	1	1.8	0.90	2A
	AH36-120B	AG36-120B	11,400	12,000	12,500	14,500	2,400	6	3	1.5	3	1.5	2.7	1.35	3A
	AH36-140B	AG36-140B	13,300	14,000	14,600	17,000	2,340	6	3	1.5	3	1.5	2.7	1.35	3A
	AH46-164B	AG46-164B	15,000	16,400	17,100	19,200	3,200	8	4	2	4	2	3.6	1.80	3A
AH46-185B	AG46-185B	17,600	18,500	19,200	23,000	3,120	8	4	2	4	2	3.6	1.80	3A	
AH56-210B	AG56-210B	20,000	21,000	21,800	24,500	4,000	10	5	2.5	5	2.5	4.5	2.25	3A	
AH66-245B	AG66-245B	23,300	24,500	25,500	29,500	4,800	12	6	3	6	3	5.4	2.70	4A	
AH66-280B	AG66-280B	26,600	28,000	29,100	34,500	4,680	12	6	3	6	3	5.4	2.70	4A	
4 F P I	AH14-37B	AG14-37B	3,500	3,700	3,800	4,200	830	2	1	0.5	1	0.5	0.9	0.45	1A
	AH24-72B	AG24-72B	6,800	7,200	7,500	8,400	1,660	4	2	1	2	1	1.8	0.90	2A
	AH24-85B	AG24-85B	8,100	8,500	8,800	10,500	1,620	4	2	1	2	1	1.8	0.90	2A
	AH34-105B	AG34-105B	10,000	10,500	10,900	13,000	2,490	6	3	1.5	3	1.5	2.7	1.35	2A
	AH44-140B	AG44-140B	13,300	14,000	14,600	17,000	3,320	8	4	2	4	2	3.6	1.80	3A
	AH54-180B	AG54-180B	17,100	18,000	18,700	21,500	4,150	10	5	2.5	5	2.5	4.5	2.25	3A
	AH64-215B	AG64-215B	20,400	21,500	22,400	25,500	4,980	12	6	3	6	3	5.4	2.70	3A

(1) All fan motors are wired for single phase operation

Physical Data

Models		TXV TYPE	Refrigerant Connections				No. of Hangers	Dimensions (Inches)				Ship Wt. (lbs.)
			All Liquid†	AA Suction	AE/AH/AG Suction	HG‡		A	B	C	W	
18-41B	—	EXT	1/2 ODS	5/8 ODS	—	—	2	19	—	—	27½	33
18-53B	—	EXT	1/2	5/8	—	—	2	19	—	—	27½	34
18-66B	—	EXT	1/2	5/8	—	—	2	19	—	—	27½	36
28-76B	—	EXT	1/2	5/8	—	—	2	33	—	—	41½	48
28-97B	—	EXT	1/2	7/8	—	—	2	33	—	—	41½	51
28-106B	—	EXT	1/2	7/8	—	—	2	37	—	—	45½	58
28-122B	—	EXT	1/2	7/8	—	—	2	33	—	—	41½	60
28-134B	—	EXT	1/2	7/8	—	—	2	37	—	—	45½	63
38-160B	—	EXT	1/2	1-1/8	—	—	2	55	—	—	63½	79
38-195B	—	EXT	1/2	1-1/8	—	—	2	55	—	—	63½	84
48-212B	—	EXT	1/2	1-1/8	—	—	3	36½	36½	—	81½	254
48-264B	—	EXT	1/2	1-1/8	—	—	3	36½	36½	—	81½	262
58-275B	—	EXT	1/2	1-1/8	—	—	3	54½	36½	—	99½	312
68-318B	—	EXT	1/2	1-1/8	—	—	4	36½	36	36½	117½	354
68-390B	—	EXT	1/2	1-1/8	—	—	4	36½	36	36½	117½	370
16-39B	16-36B	EXT	1/2 ODS	5/8 ODS	5/8 ODS	5/8 ODS	2	19	—	—	27½	41
16-48B	16-41B	EXT	1/2	5/8	5/8	5/8	2	19	—	—	27½	44
16-58B	16-46B	EXT	1/2	5/8	5/8	5/8	2	19	—	—	27½	47
26-70B	26-60B	EXT	1/2	5/8	7/8	5/8	2	33	—	—	41½	54
26-87B	26-75B	EXT	1/2	7/8	7/8	5/8	2	33	—	—	41½	55
26-115B	26-92B	EXT	1/2	7/8	7/8	5/8	2	37	—	—	45½	62
36-145B	36-120B	EXT	1/2	7/8	7/8	5/8	2	55	—	—	63½	78
36-170B	36-140B	EXT	1/2	1-1/8	1-1/8	5/8	2	55	—	—	63½	85
46-192B	46-164B	EXT	1/2	1-1/8	1-1/8	5/8	3	36½	36½	—	81½	255
46-230B	46-185B	EXT	1/2	1-1/8	1-1/8	5/8	3	36½	36½	—	81½	265
56-245B	56-210B	EXT	1/2	1-1/8	1-1/8	5/8	3	54½	36½	—	99½	306
66-295B	66-245B	EXT	1/2	1-1/8	1-1/8	5/8	4	36½	36	36½	117½	353
66-345B	66-280B	EXT	1/2	1-1/8	1-1/8	5/8	4	36½	36	36½	117½	368
14-42B	14-37B	EXT	1/2 ODS	5/8 ODS	5/8 ODS	5/8 ODS	2	19	—	—	27½	42
24-84B	24-72B	EXT	1/2	7/8	7/8	5/8	2	37	—	—	45½	49
24-105B	24-85B	EXT	1/2	7/8	7/8	5/8	2	37	—	—	45½	55
34-130B	34-105B	EXT	1/2	7/8	7/8	5/8	2	55	—	—	63½	79
44-170B	44-140B	EXT	1/2	7/8	1-1/8	5/8	3	36½	36½	—	81½	251
54-215B	54-180B	EXT	1/2	1-1/8	1-1/8	5/8	3	54½	36½	—	99½	299
64-255B	64-215B	EXT	1/2	1-1/8	1-1/8	5/8	4	36½	36	36½	117½	340

† Optional Extended Flare Kit available upon request for field installation.

‡ Hot Gas connections only apply to the AH models.

Installation Notes:

- (1) Install 12" away from back wall.
- (2) Drain connection on AA and AE units are centered on drain pan; and on the left end (facing air discharge) on AH and AG units.
- (3) For long air throw requirements, specify high throw fan guard.
- (4) Unit height at drain end of hot gas models is as follows: 1,2, and 3 fan models = 15-7/8", 4,5, and 6 fan models = 16-1/4".

Electric Defrost Kits

Model Number	1 Unit Cooler Per System		2 Unit Coolers Per System		3 Unit Coolers Per System	
	230V	460V	230V	460V	230V	460V
AE16-36B	ED-10	ED-12	ED-20*	ED-22	ED-30	ED-32
AE16-41B	ED-10	ED-12	ED-20*	ED-22	ED-30	ED-32
AE16-46B	ED-10	ED-12	ED-20*	ED-22	ED-30	ED-32
AE26-60B	ED-10	ED-12	ED-20*	ED-22	ED-30	ED-32
AE26-75B	ED-10	ED-12	ED-20*	ED-22	ED-30	ED-32
AE26-92B	ED-10	ED-12	ED-20*	ED-22	ED-30	ED-32
AE36-120B	ED-10	ED-12	ED-20*	ED-22	ED-33	ED-32
AE36-140B	ED-10	ED-12	ED-20*	ED-22	ED-33	ED-32
AE46-164B	ED-10	ED-12	ED-23*	ED-22	ED-35	ED-32
AE46-185B	ED-10	ED-12	ED-23*	ED-22	ED-35	ED-32
AE56-210B	ED-11	ED-12	ED-23*	ED-22	ED-35	ED-34
AE66-245B	ED-11	ED-12	ED-23*	ED-22	ED-35	ED-34
AE66-280B	ED-11	ED-12	ED-23*	ED-22	ED-35	ED-34
AE14-37B	ED-10	ED-12	ED-20*	ED-22	ED-30	ED-32
AE24-72B	ED-10	ED-12	ED-20*	ED-22	ED-30	ED-32
AE24-85B	ED-10	ED-12	ED-20*	ED-22	ED-30	ED-32
AE34-105B	ED-10	ED-12	ED-20*	ED-22	ED-33	ED-32
AE44-140B	ED-10	ED-12	ED-23*	ED-22	ED-35	ED-32
AE54-180B	ED-11	ED-12	ED-23*	ED-22	ED-35	ED-34
AE64-215B	ED-11	ED-12	ED-23*	ED-22	ED-35	ED-34

Electric defrost kits consist of components that are necessary to control the defrost cycle. The optional kits are available as a factory installed option when ordered with a condensing unit. Not all Ed-Kits are available for all condensing unit models. The contents of each kit is described below, along with the function of each component.

* - 1/2 through 3 HP models require ED-210 or ED-213.

Electric Defrost Kits

KIT NO.	TIMER	AUXILIARY SWITCH	BLOCK-OUT RELAY	DEFROST CONTACTOR	FAN CONTACTOR	SEQUENCING RELAY
ED10-230/1	1	—	1-30A	—	—	—
ED11-230/3	1	1	—	1-30A	—	—
ED12-460/3	1	1	—	1-30A	1-25A	—
¹ ED210-230/1	1	—	1-30A	—	—	—
¹ ED213-230/1	1	1	—	1-50A	—	—
¹ ED213-230/3	1	1	—	1-50A	—	—
ED20-230/1	1	—	1-30A	—	—	2
ED22-460/3	1	1	—	2-15A	1-25A	2
ED23-230/1	1	1	—	2-25A	—	2
ED23-230/3	1	1	—	2-25A	—	2
ED30-230/1	1	—	1-30A	—	—	3
ED32-460/3	1	1	—	3-10A	1-25A	3
ED33-230/1	1	1	—	3-16A	—	3
ED34-460/3	1	1	—	3-16A	1-25A	3
ED35-230/1	1	1	—	3-33A	—	3
ED35-230/3	1	1	—	3-33A	—	3

Timer: Initiates the defrost cycle. Also used as a override protection for defrost termination.

Auxiliary Switch: Is mounted on the compressor contactor and prevents the defrost contactor from operating whenever the compressor is energized.

Block-Out Relay: Serves the same function as auxiliary switch. Used when defrost contactor is not required (lower wattage single phase only).

Defrost Contactor: Carries amperage load for heaters.

Fan Contactor: Used with 460V motors or when 230V motors are wired 3 phase.

Sequencing Relays: Provides interconnection of multiple unit coolers on a single system so that each unit cooler is allowed to individually terminate defrost on temperature.

¹ For use with 2 evaporators, 1/2 through 3 HP R-series systems ONLY!



1/2 Through 80 HP

COMPLETE REFRIGERATION PACKAGES

- AIR DEFROST
- ELECTRIC DEFROST
- HOT GAS DEFROST
- RUSSAVER
- SIERRA
- HIGH SIERRA

CONTACT YOUR RUSSELL REPRESENTATIVE FOR DETAILS

All-Temp²B

Low Profile Unit coolers



Inter-Temp

Medium Profile Unit Coolers



Ultra-Temp

High Capacity Warehouse Unit Coolers



MiniCon

Cond. units 1/2 - 6 HP



D-Series

Condensing Units 3-22 HP



V-Series

Condensing Units 20-30 HP

